CYLINDER REGULATOR ASSEMBLY





• Gas Liquid









Max Inlet: 414 bar (6,000 psi)

Max Outlet: 35 bar (510 psi)

Cv 0.06



INTRODUCING THE CYL310...

The CYL310 pressure regulator can be supplied as a single- or two-stage gas cylinder regulator assembly with full safety pattern gauges, relief valve and isolation valve. Please note - the CYL310 is supplied as standard with a bottle connector.

Using our ordering system on page 4, customers can effectively design their own assembly to suit their individual application requirements.

SPECIFICATION

Max. Rated Inlet Pressure	414 bar (6,000 psi)
Outlet Ranges	Up to 35 bar (510 psi)
Design Proof Pressure	150% max. working pressure
Seat Leakage	In accordance with ANSI/FCI 70-3
Weight	1.4kg (3.1lbs)

STANDARD MATERIALS OF CONSTRUCTION

PART	MATERIALS
Body and Bonnet	ASTM A479 316/316L Stainless Steel (UNS S31600/S31603)
Main Valve Pin	ASTM A479 316/316L Stainless Steel
Soft Seat	PEEK™ (450G)
Soil Seal	PCTFE (Kel-F)
Valve Spring	Inconel® X750 (UNS N07750)
Diaphragm	Inconel® X750
Handwheel	Nylon
O-Rings	FKM/FPM (Viton)
Loading Spring	ASTM A240 301 Stainless Steel (UNS S30100)
Filter	40 Microns
Gauges*	ASTM A479 316/316L Stainless Steel

Note: Pressure regulator rating may be limited by connection type, Cv and/or seat material. Contact the office for specific pressure or temperature requirements.

FEATURES AND BENEFITS

CUSTOMISABLE TO SUIT INDIVIDUAL **APPLICATION**

Design assembly to suit customers' requirements.

SOLID DISK SEAT DESIGN

> Perfect for use in aggressive or harsh conditions.

40 MICRON **INLET FILTER**

> Soft seat protection from cylinder contamination.

INCONEL® X750 DIAPHRAGM

> For ultimate strength and reliability on clean or corrosive applications.

Product availability and specifications contained herein are subject to change without notice. Consult local distributor or factory for potential revisions and/or service related issues Pressure Tech Ltd support with product selection recommendations only - it is the users responsibility to ensure the product is suitable for their specific application requirements









Gauge options for higher/lower operating temperatures may be available upon request

CYLINDER REGULATOR ASSEMBLY



• Gas Liquid

• Diaphragm Piston



Non-Venting

Max Inlet: 414 bar (6,000 psi)

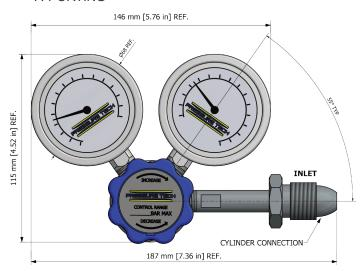
Max Outlet: 35 bar (510 psi)

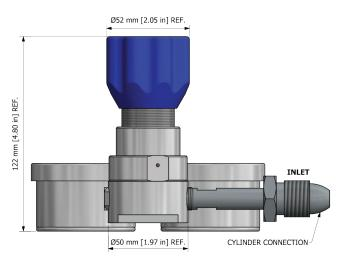
Cv 0.06

DRAWINGS AND INSTALLATION DIMENSIONS - SINGLE-STAGE REGULATOR SHOWN

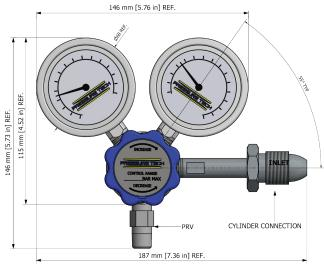
For cross-section of regulator, please refer to LF310 (single-stage) or TS310 (two-stage) datasheet. Dimensions shown for standard configurations only - please contact the office for other options.


'A' PORTING





'R' PORTING





Note:

All gauge ports are 1/4" NPT as standard.

Product availability and specifications contained herein are subject to change without notice. Consult local distributor or factory for potential revisions and/or service related issues Pressure Tech Ltd support with product selection recommendations only - it is the users responsibility to ensure the product is suitable for their specific application requirements









CYLINDER REGULATOR ASSEMBLY



• Gas Liquid

• Diaphragm Piston

Self-Venting

Non-Venting

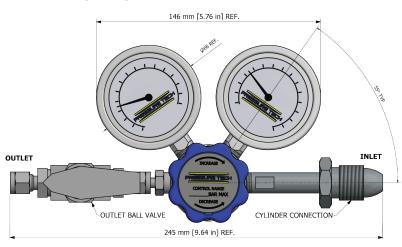
Max Inlet: 414 bar (6,000 psi)

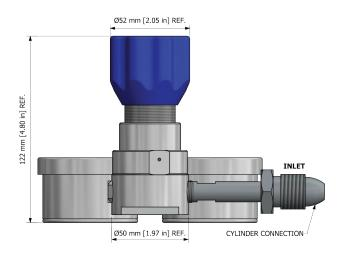
Max Outlet: 35 bar (510 psi)

Cv 0.06

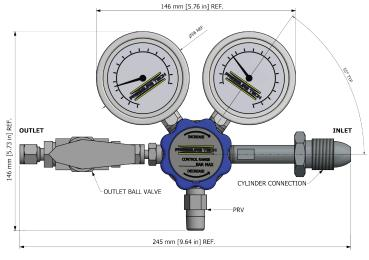
CONTINUED...

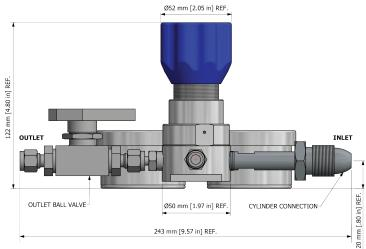
'AV' PORTING





'RV' PORTING





Note:

All gauge ports are 1/4" NPT as standard.

Product availability and specifications contained herein are subject to change without notice. Consult local distributor or factory for potential revisions and/or service related issues Pressure Tech Ltd support with product selection recommendations only - it is the users responsibility to ensure the product is suitable for their specific application requirements.





CYLINDER REGULATOR ASSEMBLY















Max Inlet: 414 bar (6,000 psi)

Max Outlet: 35 bar (510 psi)

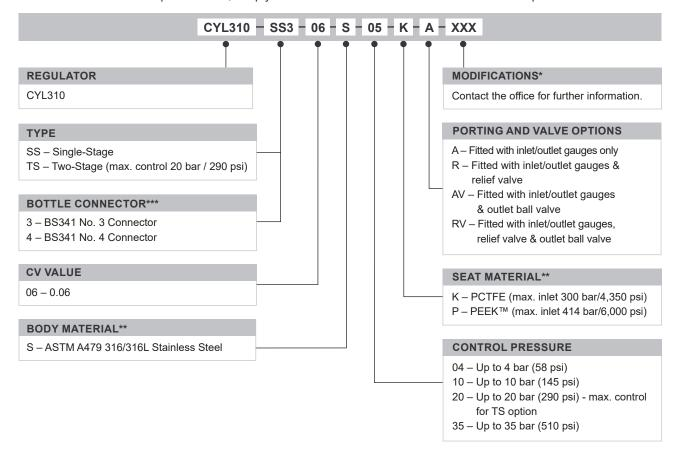
Cv 0.06

FLOW CURVE

Please contact the office for further information.

ORDERING INFORMATION

To build a Pressure Tech part number, simply combine the characters identified below in sequence:



	PART NUMBER	DESCRIPTION
Service Kit	SRK-CYL310	Various options available

TRADEMARKS: Inconel® is a registered trademark of Inco Alloys International PEEK™ is a trademark of Victrex PLC

- ** Other materials/connections may be available
- *** Bottle connectors are supplied as standard. They are available to meet BS341.DIN477, CGA and other specifications

Product availability and specifications contained herein are subject to change without notice. Consult local distributor or factory for potential revisions and/or service related issues Pressure Tech Ltd support with product selection recommendations only - it is the users responsibility to ensure the product is suitable for their specific application requirements







Unit 24, Graphite Way, Hadfield, Glossop, Derbyshire, UK, SK13 1QH +44 (0)1457 899 307 | sales@pressure-tech.com | www.pressure-tech.com

